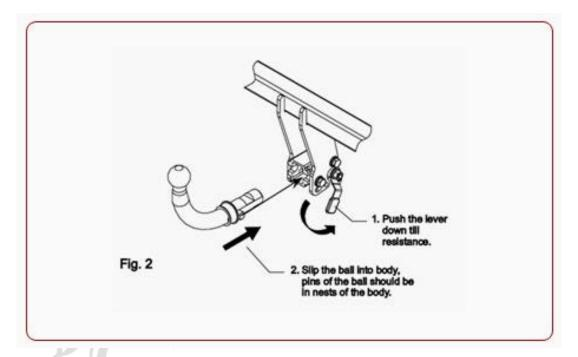
Abnehmbare Anhängerkupplung mit Hebelsystem Quick release towbar

Body install:

1. Fix body of the mechanism to brackets by bolts M12x25mm according to figure 1.

Ball fastening:

1. To install the ball in mechanism push the lever down till resistance as show figure 2.

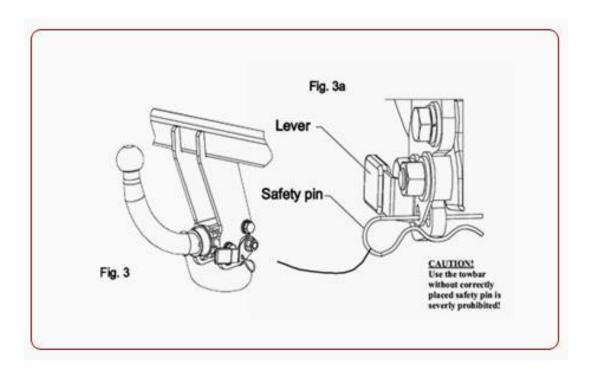


- 2. Slip the ball into body in this way so pins if the ball will be in nests of the body.
- **3.** Let go the lever. It should return to initial position, this means correctly installed ball in the mechanism.
- **4.** Put safety pin through lever's hole and bracket's hole. Correctly placed safety pin show figures 3 and 3a.

Pictures and copyright © AHAKA

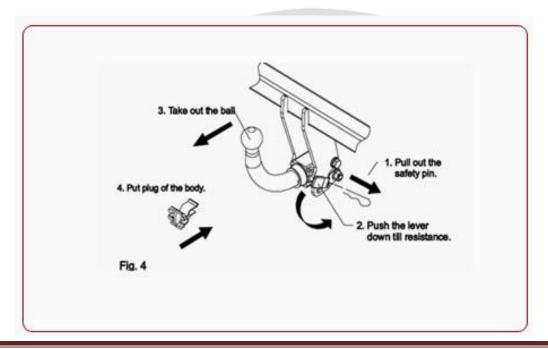
Anhängerkupplung – günstig online kaufen!

Online Shop – towbars online!



Ball unfastening:

- To unfasten the ball take out the safety pin.
 Push the lever down till resistance.
- 3. With fast move take out the ball. Let go the lever. It should return to initial position.
- 4. Put plug into the body. Plugs are in accessories of the towbar with quickly demountable ending.



Pictures and copyright © AHAKA

Anhängerkupplung – günstig online kaufen!

Online Shop – towbars online!

<u>www.AHK-OnlineShop.eu</u>