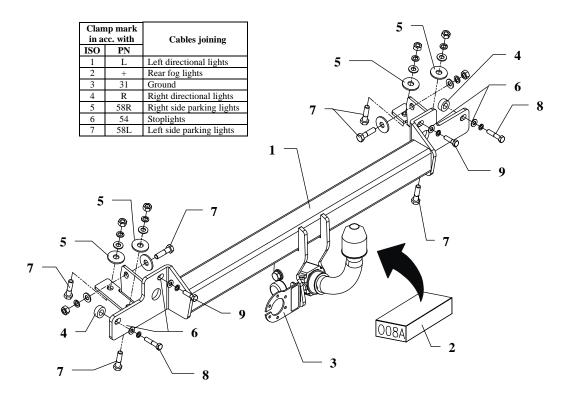
FITTING INSTRUCTION



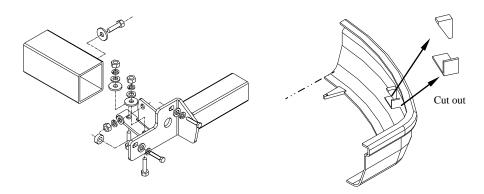
This towbar is designed to assembly in following cars:

TOYOTA COROLLA 4-5 door (E 11) produced since 06.1997 till 12.2001, catalogue no. **O08A** and is prepared to tow trailers max total weight 1200 kg and max vertical load 75 kg.

The towbar should be install in points described by a car producer.

Fitting instructions

- 1. Disassemble the rear bumper.
- 2. Unscrew original tow eyes (will be not used any more)
- 3. Unscrew metal covers of chassis members (will not used any more)
- 4. Slip main bar of the towbar (pos. 1) to chassis members and fix it by bolts from towbar accessories according to drawing.



Dwg. 2 Bumpers – cut outs

- 5. Mount the bumper after cut out his fragments see dwg. no. 2.
- 6. Fix body of the automat and place tow-ball according to supplied instruction. Note! Remember to place socket plate (pos. 3) as shown on the drawing 1.
- 7. Tighten all bolts according to the torque shown in the table.
- 8. Connect electric wires of 7-poles socket according to the instruction of the car. (Recommend to make at authorized service station)
- 9. Complete paint layer damaged during installation.

Torque settings for nuts and bolts (8,8):		
M6 - 11 Nm	M8 - 25 Nm	M10 - 50 Nm
M12 - 87 Nm	M14 - 138 Nm	M16 - 210 Nm

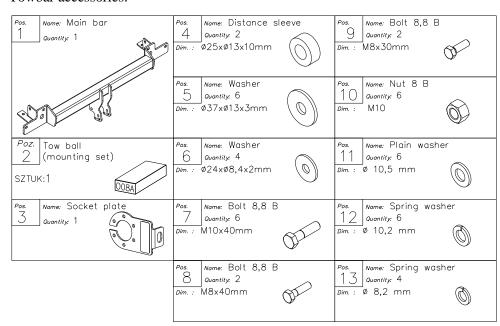
NOTE

After install the towbar you should get adequate note in registration book (at authorised service station). The car should be equipped with:

- Indicators
- Tow mirrors

After 1000km of exploitation check all bolts and nuts. The ball of towbar must be always kept clear and conserve with a grease.

Towbar accessories:





PPUH AUTO-HAK Sp.J.

Produkcja Zaczepów Kulowych Henryk & Zbigniew Nejman 76-200 SŁUPSK ul. Słoneczna 16K tel/fax (059) 8-414-414; 8-414-413 e-mail: office@autohak.com.pl www. autohak.com.pl

Towing hitch (without electrical set)

Cat. no. O08A Class: A50-X

Designed for:

Manufacturer: TOYOTA

Model: COROLLA 4-5 doors

Type: **E11**

produced since 06.1997 till 12.2001

Technical data: D-value: 7,1 kN

maximum trailer weight: 1200 kg maximum vertical cup load: 75 kg

Approval number according to Directive 94/20/EC: e20*94/20*0243*00

Foreword

This towbar is design according to rules of safety traffic regulations. The towing hitch is a safety component and must be installed only by qualified personnel. Any alteration or conversion to the towing hitch is prohibited and would lead to cancellation of design certification. Remove insulating compound and underseal from vehicle (if present) in the area of the matting surfaces of the towing hitch. The vehicle manufacturer's specifications regarding trailer load and max. vertical cup load are decisive for driving, and values for the towing hitch cannot be exceeded.

D-value formula:

$$\frac{\text{Max trailer weight [kg]} \times \text{Max vehicle weight [kg]}}{\text{Max trailer weight [kg]} + \text{Max vehicle weight [kg]}} \times \frac{9,81}{1000} = D [kN]$$